STUDENT WORKER HANDBOOK

BLINN COLLEGE HUMAN RESOURCES

Welcome to the Federal Work Study Program!

This is an excellent opportunity for you to earn money and obtain job skills while attending Blinn College.

Please review this handbook and keep it for future reference.

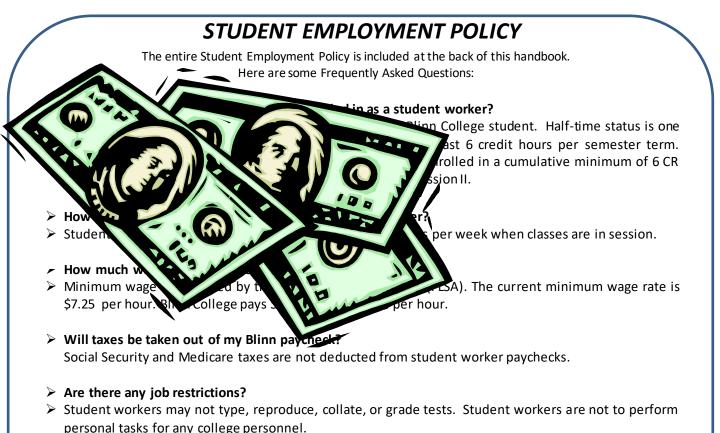
THIS HANDBOOK INCLUDES IMPORTANT INFORMATION ABOUT:

- Student Employment Policy
- Pay Checks
- Mandatory Trainings
- Professionalism in the Workplace
- Mother-Friendly Workplace
- Telephone Etiquette
- > Campus Mail Guidelines
- MyBlinn Time Entry

CONTACT **HUMAN RESOURCES** at (979) 830-4008 If you have a question about time entry or your pay check

CONTACT **FINANCIAL AID** at 979-209-7478

If you have a question about student worker eligibility or award amount



PAY CHECKS

- ➤ Pay day is the 15th and last day of every month.
- All checks are directly deposited to your bank account

Pay stubs can be accessed through MyBlinn, Banner Self-Service, Employee tab, Pay Information, Pay Stub



BE SURE TO COMPLETE THE MANDATORY ONLINE TRAINING WITHIN 30 DAYS:

- Unlawful Harassment & Prevention for Higher Education Student Employees
- An email with a link to access the trainings will be sent from Safe Colleges to the email address you provided on your Data Form.

Professionalism in the Workplace

Be mindful of the importance of student worker positions. Consider this an opportunity to develop professionally, as well as gain useful knowledge, skills, and abilities to be used throughout your career. Your supervisor can potentially be relied upon as a great reference or for writing letters of recommendation.

Useful Workplace Tips:

Attendance:

Student worker jobs are real jobs. Take them seriously. Good attendance and punctuality are important and necessary to the success of the department. If you are habitually absent or tardy, you are not fulfilling the responsibilities for the job in which you were hired.

While academic studies are most important and the need to work around exams and projects is understood, attempt to provide your supervisor at least two days notice for any scheduled time off, if at all possible.

If you must be absent from work due to unforeseen circumstances, provide at least 30 minutes notice to your Supervisor, if possible.

Try to adhere to the work schedule you and your Supervisor have created and do not attempt to change your schedule, unless absolutely necessary and with prior Supervisor approval. Again, your department depends on your presence and your assistance during these times.

When you are no longer enrolled as a student, you become ineligible to work as a student worker. Notify your Supervisor of your current status and submit a two weeks notice of resignation to be placed in your personnel file for future reference and/or recommendations.

Dress

Student workers are expected to dress appropriately for the department and/ or environment for which you are assigned and follow generally accepted community standards of neatness, cleanliness, modesty and good taste. Ask your supervisor if your assigned work area has any specific guidelines concerning dress code. If you are unsure of a particular style of dress or fashion trend, you are advised to check with your supervisor for guidance and/ or feedback. Remember you are not only representing the department, but also the College.

Supervisors of student workers are responsible for determining and enforcing the appropriate dress of student workers within their departments.



A privacy area has been designated on each campus for nursing/lactating mothers to express breastmilk. Blinn College allows a reasonable amount of break time to accommodate lactating mothers for a period of up to one (1) calendar year after the birth of the nursing child, pursuant to applicable state and federal laws.

The guidelines for employee use are as follows:

- Employees will provide a proposed schedule to their immediate supervisor, but also are expected to complete their usual work schedule and assignments while taking reasonable time off for expressing milk.
- An employee should be granted reasonable time to use the Privacy Room; however, if an employee's use of the room is unreasonable, the Supervisor should discuss the schedule and the impact on operations with the employee.
- Lactating mothers must have absolute privacy, free of disruption, and no one else shall have access to the room while it is in use.
- Designated rooms will be unlocked Monday-Friday, 8a-5p and are available on a first come, first serve basis.

The designated areas are below:

- Brenham Campus- Bullock, Rm 118 and STEI Building, Rm 218
- Bryan VM Campus- Modular Building B, Rm 110-B
- Tejas Center- Rm 168c
- Post Office Campus-Rm CC-33
- RELLIS Campus- Schwartz Building, Rm 457
- Sealy Campus- faculty office, no room number (please see Lisa Caton)
- Schulenberg Campus- Ladies Restroom for the disabled

TELEPHONE ETIQUETTE & CUSTOMER SERVICE TIPS

Your position as a student worker will involve customer service in some capacity and may require you to monitor telephone calls. It is important to remember that you are a representative of Blinn College. Here are 10 simple tips to ensure that you provide excellent customer service:

- Be sure to speak clearly and smile as you answer the phone; also identify yourself.
- Always use a pleasant, friendly tone of voice.
- > Do not answer the phone if you are eating or chewing gum.
- > Try to answer the phone by the third ring.
- Never interrupt a person while he/she is talking to you.
- ➤ Before placing a caller on hold, ask their permission first and thank them.
- It is better to return a call than to keep someone on hold too long. Don't forget to return the call as you promised.
- Do not make a habit of receiving personal calls at work.
- Never engage in an argument with a caller.
- Return calls promptly that have been left on voicemail.



CAMPUS MAIL

- ➤ Blinn College receives the United States Postal Service (USPS) mail on a daily basis and accepts deliveries by FedEx, UPS and other ground carriers. The USPS delivers to each campus once a day to a central location, the Mail Room. The Mail Room then sorts the mail to be delivered to each specific department by an internal mail carrier (a person that works for Blinn and delivers the mail to each department).
- ➤ Blinn College also has intercampus mail (mail from one campus can be delivered to another campus). For example, the Brenham Human Resources Department has a letter that needs to go to the Bryan Human Resources office. This letter would be placed in the outgoing mailbox to be picked up by Blinn's internal mail carrier and it will be taken to Bryan. Your department supervisor will let you know where the outgoing mailbox is located for your department and the schedule for pick up and delivery.
- ➤ The Brenham Campus is the only campus where students can live in dorms on campus and need to receive personal mail. Student mailboxes are located in the Student Center across from the Conference Center meeting room.
- More information about Mail Room Guidelines can be found in the Student Services Information Section of the Faculty Handbook.

MyBlinn Time Entry

Online Time Sheets

Part-time hourly employees, student workers, and full-time employees working an occasional secondary/hourly position will submit time sheets online. To view time sheet training presentations, deadline calendars, and FAQs

https://my.blinn.edu/HR/hrtraining/Documents/Time-Sheet-Entry-Training.pdf

https://my.blinn.edu/HR/hrtraining/Documents/Time%20Sheet%20Deadlines%202021-2022.pdf

Pay Information

To view your check stubs, pay history, direct deposit allocation, earnings and deductions history: Click here

Employees have the option to allocate pay in up to three bank accounts. To access direct deposit information: Click here

Tax Forms

All Blinn College employees will automatically be consented to receive their W-2 and 1095C tax forms electronically through Banner Self-Service. To view Electronic Consent Announcement and directions for opting out of electronic consent and if you prefer to receive tax forms via US mail, please go to Self Service Banner, Employee, Tax Forms, Electronic Regulatory Consent

Banner Self-Service may be accessed from any computer with an internet connection. From the Blinn College home page log in to the MyBlinn Portal and select the Employee tab. All Banner resources and information may be found on the Human Resources/Training and Development webpage.

How to navigate...



Web Time Entry What Is It?

- The new method to be used to communicate your time worked to the Human Resources and Payroll office
- · It will replace the paper time sheets
- · It is the documentation required to create your paycheck

Web Time Entry Logging In




- From Blinn's Homepage click on the MyBlinn link Enter your network User Name and Password into the Secure Access Login
 - Literia (Takorkal) Studenta My Re
- · Select the Employee Tab · Open the Banner Self-Service Folder

WEB TIME ENTRY Services Menu





Web Time Entry


WEB TIME ENTRY Position Selection Choose a position by clicking the selection button under 'My Choice' Some employees may have more than one position. Time Sheet Selection By default, the "Pay Period and Status" box will display the current pay period. Select the drop down menu to display Title and Department My Choice Pay Period and Status Payroll Coordinator, PT9913-D0 © Oct 16, 2016 to Oct 20, 2016 Not St other pay periods. The status must be 'not started' or 'in progress' to enter Time Sheet Once you've made your choices click the Here you will see your position title and number, and your home department and organization code.













Web Time Entry










WEB TIME ENTRY Submit for Approval

- IMPORTANT
- Your hours can only be edited and/or changed within the current pay period and before the approval process has been completed
- Refer to the Banner Resource Links for the Time Sheet Deadline Calendar
- Make sure your hours are correct before you submit your time sheet for approval
- Submission of hours counts as your electronic signature. Fraudulent reporting of hours may be grounds for disciplinary action.
- · If you have no hours to report, do not submit a time sheet



Web Time Entry







2021-2022 Time Sheet Deadlines

Payroll Perio		Deadline to Submit to Approver	Approver Deadline	PayDate
08/29/2021 thru	09/11/2021	09/14/2021 by 12:00 p.m.	09/16/2021 by 5:00 p.m.	9/30/2021
09/12/2021 thru	09/25/2021	09/28/2021 by 12:00 p.m.	09/30/2021 by 5:00 p.m.	10/15/2021
09/26/2021 thru	10/09/2021	10/12/2021 by 12:00 p.m.	10/14/2021 by 5:00 p.m.	10/29/2021
10/10/2021 thru	10/23/2021	10/26/2021 by 12:00 p.m.	10/28/2021 by 5:00 p.m.	11/15/2021
10/24/2021 thru	11/06/2021	11/09/2021 by 12:00 p.m.	11/11/2021 by 5:00 p.m.	11/30/2021
11/07/2021 thru	11/20/2021	11/23/2021 by 12:00 p.m.	11/29/2021 by 5:00 p.m.	12/15/2021
11/21/2021 thru	12/04/2021	12/07/2021 by 12:00 p.m.	12/09/2021 by 5:00 p.m.	12/30/2021
12/05/2021 thru	12/25/2021	01/05/2022 by 12:00 p.m.	01/07/2022 by 5:00 p.m.	1/14/2022
12/26/2021 thru	01/15/2022	01/18/2022 by 12:00 p.m.	01/20/2022 by 5:00 p.m.	1/31/2022
01/16/2022 thru	01/29/2022	02/01/2022 by 12:00 p.m.	02/03/2022 by 5:00 p.m.	2/15/2022
01/30/2022 thru	02/12/2022	02/15/2022 by 12:00 p.m.	02/17/2022 by 5:00 p.m.	2/28/2022
02/13/2022 thru	02/26/2022	03/01/2022 by 12:00 p.m.	03/03/2022 by 5:00 p.m.	3/15/2022
02/27/2022 thru	03/19/2022	03/22/2022 by 12:00 p.m.	03/24/2022 by 5:00 p.m.	3/31/2022
03/20/2022 thru	04/02/2022	04/05/2022 by 12:00 p.m.	04/07/2022 by 5:00 p.m.	4/15/2022
04/03/2022 thru	04/16/2022	04/19/2022 by 12:00 p.m.	04/21/2022 by 5:00 p.m.	4/29/2022
04/17/2022 thru	04/30/2022	05/03/2022 by 12:00 p.m.	05/05/2022 by 5:00 p.m.	5/13/2022
05/01/2022 thru	05/14/2022	05/17/2022 by 12:00 p.m.	05/19/2022 by 5:00 p.m.	5/31/2022
05/15/2022 thru	05/28/2022	05/31/2022 by 12:00 p.m.	06/02/2022 by 5:00 p.m.	6/15/2022
05/29/2022 thru	06/11/2022	06/14/2022 by 12:00 p.m.	06/16/2022 by 5:00 p.m.	6/30/2022
06/12/2022 thru	07/02/2022	07/05/2022 by 12:00 p.m.	07/07/2022 by 5:00 p.m.	7/15/2022